HXJZ-873 Low Power Wireless Module

User's Manual



About HXJZ-873

HXJZ-873, the Low power wireless module, is used as the wireless data transmission in short distance.

With the small size, weight and power consumption and good stability and reliability, it has the function of bi-directional data sign transmission, test and control.

It is used for Wireless meter reading, such as water meter, electric meter and gas meter, parking meter, intellective card, electronic weighing apparatus, meter for checking on work attendance, queue wireless meter, building control, shipping company control, alarm system, intelligent equipment, Automatic data collecting system; Industrial remote control and remote test building automation, safety and security, powerhouse equipment wireless monitor, entrance control system, etc. It provide the USB power interface to be convenient

for the mini computer and PC users if necessary.

HXJZ-873 Feature

1.Ultra low power transmission

Transmission power:500mW, high receiving sensitivity: -123dbm, size: 58mm*38mm*10 mm.

2. Low power consumption

Receiving current<45mA, transmission current<360mA, sleeping current<1mA.

3. Saving power model

HXJZ-873 have three saving power models: awaken from Hardware, awaken from COM Port, awaken from air

(the user need to ask for it before place an order).

4.IO attemper function

HXJZ-873 have 2 on-off input ports, 2 on-off output ports.

5. ISM frequency band, not requiring on application of frequency point

Carrier frequency of 433MHz, also capable of 868/915MHz.

6. High anti-interference and low BER (Bit error Rate)

Based on the GFSK modulation mode, it adopts the efficient communication protocol. The actual bit error rate of $10-5 \sim 10-6$ can be achieved when channel bit error rate is 10-2.

7. Long transmission distance

Within the range of visibility, the reliable transmission distance is (BER=10-3/1200bps)>3000m, (BER=10-3/9600bps)>2000m when the antenna height is greater than 3m (BER=10-3/9600bps).

8. Transparent data transmission

Transparent data interface is offered to suit any standard or nonstandard user protocol. Any false data generated in the air can be filtrated automatically (What has been received is exactly what has been transmitted). The charge time for receiving and sending <10ms.

9. Multi-channel and speed

The standard HXJZ-873 configuration provides 16 channels, to meet the multiple communication combination mode of the users. It has baud rate to be chosen such as 1200bps \(2400bps \(2400bps \(9600bps \(9600bps \) \) 19200bps \(\cdot \)

38400bps. The wireless transmission rate is direct ratio with baud rate of interface to meet user's equipment requirement.

10. High speed wireless communication and large data buffer

When the speed rate in the air is quicker than interface's, allowing to transmit unlimited length data at one time, when the speed rate is slower or equal the interface's, allowing the transmission of 255 Bytes long data frames at one time for more flexible programming by users.

11. Intelligent data control and the user doesn't need to prepare excessive programs

Even for semi duplex communication, the user doesn't need to prepare excessive programs, only receiving/transmitting the data from the interface. HXJZ-873 will automatically complete the other operations, such as transmission/receiving conversion in the air, control, etc.


12. High reliability, small and light

Single chip radio- frequency integrated circuit and single chip MCU are used for lessened peripheral circuits, high reliability, and low failure rate.

13. Watchdog monitor

Watchdog monitors the inner function, so that change the traditional product structure and improve the product reliability.

Application of HXJZ-873



2.HXJZ-873 interface definition

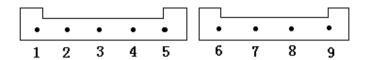
1) User's interface

HXJZ-873 have one interface of TTL/RS232/RS485, user can choose one.

HXJZ-873 standard interface: when the antenna upward , the plastic socket gap upward , from left to right,1-9 pin in turn , as below figure:

HXJZ-873 figure

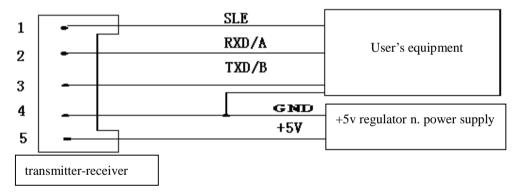
User interface



(Remarks: Jack space between is 2.0 mm.)

Definition of connecting pins and connection method:

Item no	PIN	Description Level Connected	User terminal	Remarks
1	SLE	Sleep control (input) end		Low level to sleep, High
				level awake
2	TXD/ A (RS-485)	Serial data transmitting end	RXD/ A (RS-485)	
3	RXD/ B (RS-485)	Serial data receiving end	TXD/ B (RS-485)	
4	GND	Power supply/Ground	DGND/AGND	
5	VCC	+5±0.5V	+5±0.5V	TTL 3V user's choose
6	I_2	NO. 2 on-off input	user terminal on-off output	
7	I ₁	NO. 1 on-off input	user terminal on-off output	
8	O_2	NO. 2 on-off output	user terminal on-off input	
9	O ₁	NO. 1 on-off output	user terminal on-off input	



Remarks:

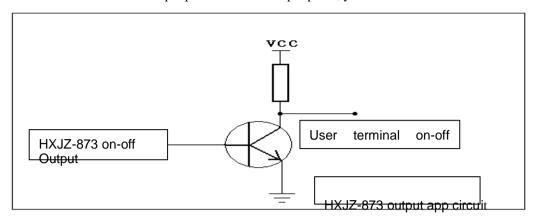
To avoid to connect the interface reverse and can not communicate, please check and assure the voltage of 2 and 3 pin is existing by using Multimeter. If there is one pin that has the voltage, another has not voltage, which means the interface is connected reverse, please change the connection wires between pin 2 and 3.

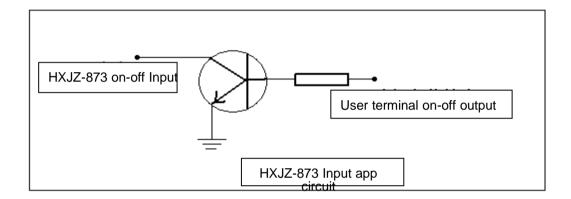
2) Power supply

HXJZ-873 uses DC power supply with voltage of +5V. It can also share power supply with other equipment, however, the high quality power supply with desirable ripple factor should be selected. In addition, the reliable grounding must be used if there is other device in the system equipment. In case of failure to connect with the earth, it can form its own grounding, but it must be absolutely separated from the municipal electric supply.

3) Application of IO control

HXJZ-873 have 2 on-off input ports , 2 on-off output ports , you can use as follow:





3. Saving power model

HXJZ-873 have three Saving power models: awaken from Hardware, awaken from COM Port, awaken from Air. The model can be set by RF Module software. You can choose one saving power model, the default model is awaken from Hardware.

1) Awaken from Hardware:

When HXJZ-873 sleeping in this saving power model, the current is under 100uA.

Sleeping status: when you input low level at NO. 5 pin, HXJZ-873 can sleep. In this status, HXJZ-873 cannot transmit and receive data.

Normal work status: when you input High level at NO. 5 pin, HXJZ-873 turn into Normal work status, 10ms later, HXJZ-873 can transmit and receive data.

Remarks: if you keep the NO. 5 pin untouched, then HXJZ-873 in Normal work status.

2) Awaken from COM Port:

When HXJZ-873 sleeping in this saving power model, the current is under 11mA. When you input data to

HXJZ-873 with COM port, HXJZ-873 turn into Normal work status after 10mS and can transmit the data. When HXJZ-873

did not receive data in COM port in the period of 20 seconds, HXJZ-873 will turn into sleep status.

3) Awaken from Air:

When HXJZ-873 sleeping in this saving power model, the current is under 20mA. When HXJZ-873 in this saving power status, HXJZ-873 works intermittently. When HXJZ-873 received awaken data from air, HXJZ-873 will turn into normal work status after 10ms, it can receive data normally. When HXJZ-873 did

HXJZ-873 Mini Power Wireless Module User's Manual

not receive data from air in the period of 20 seconds, it will turn into sleep. So when you wake up HXJZ-873 from air, you can transmit some useless data firstly.	

4 · IO Attemper Function

HXJZ-873 have two communicate protocol: full transparence protocol and ID protocol.

(Remark: full transparence protocol is default protocol, if you need HXJZ-873 with ID protocol, please tell us when you book)

1) Full transparence protocol

In this mode, whatever you use, any data frame, HXJZ-873 can send it to another side as like as two peas, it cannot change data format and data bits. HXJZ-873 with this transmit mode be used for Reading meter. RTU and PLC with Address itself and so on.

2) ID protocol

When your terminal without Address or ID, you can use HXJZ-873 with ID protocol, in this way you can differentiate the data from you terminal. The Main station you must use HXJZ-873 with full transparence protocol,

the appurtenant station you must use HXJZ-873 with ID protocol. The HXJZ-873 of the appurtenant station must set

ID according our RF module software, you can resolve the data from user terminal transmit according to ID Protocol.

Remark: when you use HXJZ-873 with ID protocol, we provide \langle communication protocol of HXJZ-873 \rangle and

programme manual.

3) IO attemper function

You can use one HXJZ-873 with full transparence protocol for the Main station, some HXJZ-873 with ID protocol

for the appurtenant stations, each HXJZ-873 of the appurtenant station must set one unrepeatable ID. You can attemptre the appurtenant station IO according to communication protocol of HXJZ-873.

Remark: when you use IO attemper function, we provide $\langle \rangle$ communication protocol of HXJZ-873 and and programme manual.

HXJZ-873 parameters setting

HXJZ-873 have one interface of TTL \ RS232 \ RS485, You must specify the interface when you buy. HXJZ-873

main parameters: COM baud rate and verify, RF baud rate, Channel and frequency. You can change these parameters by our RF Module soft. When RF baud rate is faster than COM baud rate. One frame Can transmit limitless data. When RF baud rate is not faster than COM baud rate. One frame Can transmit 255 bytes most. You can set the rate according your need. The general Power supply is 5V DC.

Two HXJZ-873 communicate must have condition as follow:

- 1. Their channels (i.e. frequency) are the same.
- 2. Their RF rates are the same.
- 3.RF Module Com baud rate and verify is agree with its equipment or PC that it connects with.

Parameters default value:

Channel: 1

Interface speed rate: 9600BPS

Interface verify: none Speed rate in air: 9600BPS

Channel and frequency list

Channel	Frequency	Channel	Frequency
1	430.2000MHZ	9	458.5250MHZ
2	431.4288MHZ	10	459.1250MHZ
3	431.7360MHZ	11	459.5250MHZ
4	430.5072MHZ	12	460.1250MHZ
5	434.6940MHZ	13	460.5250MHZ
6	434.2332MHZ	14	461.1250MHZ
7	433.1580MHZ	15	461.5250MHZ
8	433.9260MHZ	16	462.1250MHZ

Technical specification of HXJZ-873

Modulation mode: GFSK

Working frequency: 433MHZ
Transmission power: <500mW
Receiving sensitivity: -123dBm
Transmitting current:: <360mA
Receiving current: <45mA
Sleeping current: <1mA

Channel speed rate: 1200/2400/4800/9600/19200/38400Bit/s, User can Choose one Interface speed rate: 1200/2400/4800/9600/19200/38400Bit/s, User can Choose one

Change time for receiving and sending: <10ms

Interface data format: 8E1/8N1/8O1

Power supply: 5±0.5V DC

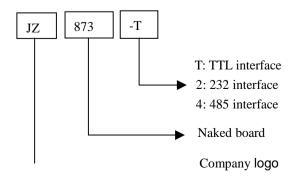
Working temperature: $-20^{\circ}\text{C} \sim 85^{\circ}\text{C}$

Working humidity: $10\% \sim 90\%$ relative humidity without condensation

Dimension: 58mm*38mm*10 mm

Attachable Communication with Model: JZ871/JZ872/HXJZ-873/JZ878

Model and name



Optional Antenna:



Trouble and solve ways:

NO.	Trouble	Trouble causes and solve ways	
1	No shine of Indicator light	a ` Power Line badness touch .b ` Power is bad.c ` Power line meet in reverse, or diode of polarity protect is bad.	
2	No transmit or		
3	Bit error rate High	a \ antenna not match, or touch bad; b \ RF baud rate is not right. c \ Power supply ripple is too great.	
4	Indicator light twinkling	a · Electromagnetism disturb in circumstance. b · Same frequency disturb in the circumstance.	